

Duke University Hospital Map Guide





Important Numbers

General Information: 919-684-8111 Patient Information: 919-684-2410 Patient Concierge Services: 919-681-4947 Patient & Visitor Relations: 919-681-2020 Security: 919-684-2444



Welcome to Duke University Hospital. We are committed to making sure that your stay with us is as comfortable and convenient as possible.

This guide contains maps of Duke University Hospital — which includes Duke Hospital (Duke North), Duke Children's Hospital & Health Center, and the Duke Medicine Pavilion. A climate-controlled concourse on Level 1 connects all three buildings, so you can easily move between them (please see Level 1 map on page 3).

Inside, you will also find information about Duke University Hospital's many patient and visitor amenities, including food services, interfaith chapels, gift shops and a resource center — features we put in place with our patients and their loved ones in mind.

If you have a question or need help finding your way around the hospital, we hope you will not hesitate to contact patient-visitor relations at 919-681-2020 or visit any of our information desks, which are conveniently located throughout each building.

Thank you for choosing Duke Medicine as your health care partner.

fini lo. ever

Kevin Sowers, MSN, RN, FAAN President, Duke University Hospital



| Visitor Amenities | 2 |
|---|----|
| Visitor Policies | 3 |
| Maps & Directories | 3 |
| Duke University Hospital, Level 1 (fold-out map) | 3 |
| Duke Hospital (Duke North) | 5 |
| Duke Medicine Pavilion | 19 |
| Duke Children's Hospital & Health Center | 27 |
| Parking Information | 33 |
| Important Numbers back cover | |





Wireless Internet Access

Free wireless Internet access is available throughout Duke University Hospital by logging onto the "quest" network from your laptop or mobile device.

Food Services

Duke University Hospital eateries offer a variety of food choices, including diet-friendly and hearthealthy options and daily specials.

Atrium Café

Located on Level 1 of Duke Hospital (Duke North), the Atrium Café features a Starbucks and indoor seating and is open from 6:30 a.m. to 3:00 a.m., seven days a week.

Duke Medicine Pavilion Café

Located on Level 1 East, the Duke Medicine Pavilion Café features indoor and outdoor seating and is open Monday — Friday, 6:30 a.m. to 9:00 p.m. and Saturday — Sunday 10:00 a.m. to 9:00 p.m.

Gift Shops

Need to find that special present or card for a loved one? Gift shops are conveniently located on Level 1 of Duke Hospital (Duke North), the Duke Medicine Pavilion and Duke Children's Hospital & Health Center.

Resource Center

Located on Level 1 of the

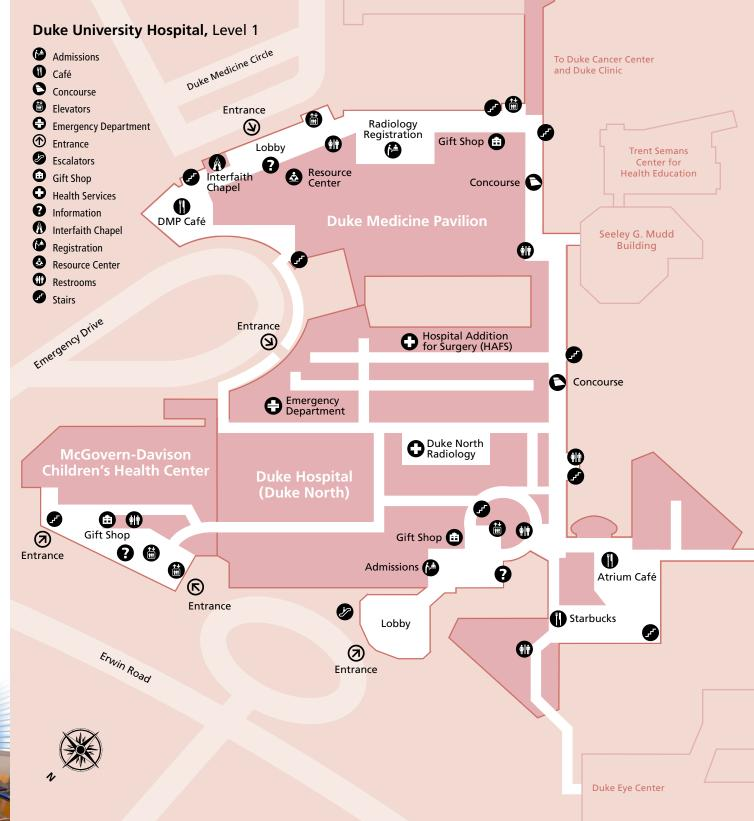
Duke Medicine Pavilion, the Resource Center houses a

number of patient education

materials and computer stations for our guests.



Interfaith Chapels Meet your spiritual needs on Level 1 of Duke Medicine Pavilion or Level 6 of Duke Hospital (Duke North). Call 919-684-3586 to arrange for services.



Visitor Policies

At Duke University Hospital, we strive to provide the very best in patient- and family-centered care. So we can provide a safe and restful environment for our patients and their loved ones, we ask that all visitors comply with the guidelines below.

Visiting Hours

Family members and support persons have access to their loved one 24-hours a day, 7-days a week. General visiting hours for all other visitors are 5:30 a.m. to 9:00 p.m., every day. Parent(s) or guardian(s) must approve any support persons for their minor child. Patients have the right to withdraw or deny access to family or a support person at any time. In order to respect the privacy and health care needs of our patients, Duke Hospital reserves the right to limit the number of care providers, support persons and family members in a patient's room at any given time.

Overnight visiting hours start at 9 p.m. Only family members and support persons who are 18 years or older can visit a patient overnight by themselves. Children under 18 and babies of breastfeeding mothers can remain present overnight as long as they are with an adult who is not a patient at the hospital at all times. All guests who are present overnight must wear an overnight pass between 9 p.m. and 5:30 a.m. You can get an overnight pass from a member of your loved one's health care team.

Infection Control

When visiting, please wash your hands with soap and water or use hand sanitizer before entering and after leaving a patient's room. Those who are currently ill or have a fever, pink eye, symptoms of stomach illness or respiratory infection should not visit until they have been symptom-free for 24 hours. In addition, those who have a communicable disease (for example, chicken pox or the measles) should not visit patients at the hospital until a health care provider says that it is okay.

Patient Privacy & Social Media


Please respect the privacy of our patients, their loved ones and our staff by not posting their pictures or discussing their experiences at Duke on social media sites (i.e., Facebook, Twitter, Instagram, etc.).

Cell Phone Use

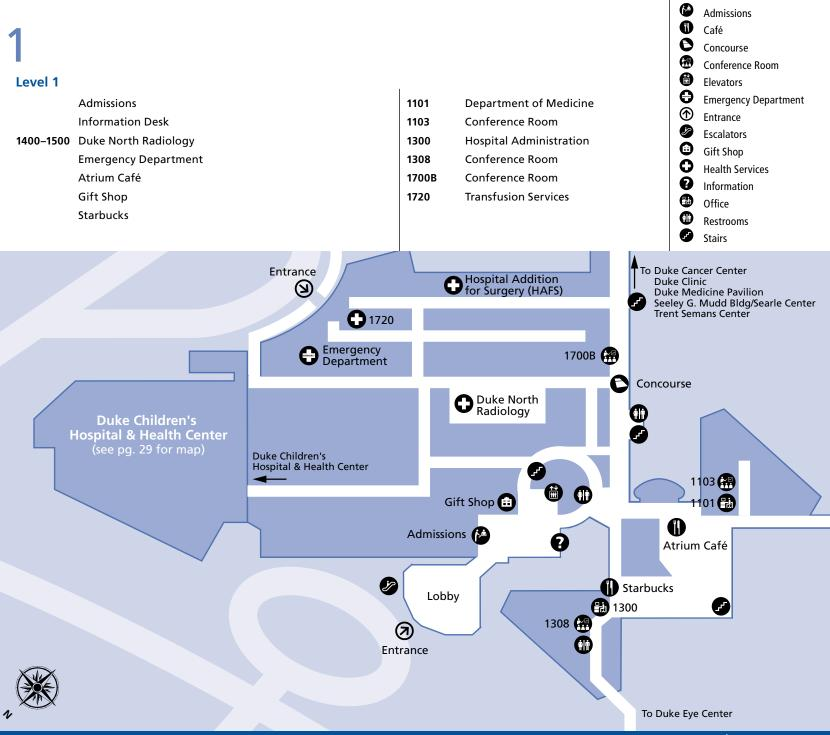
Please ask a member of the staff before using your cell phone, as cell phone use may not be allowed in some areas.

Smoking & Tobacco Use

All Duke Medicine sites are 100% tobacco-free. Smoking or tobacco use is not allowed within Duke Medicine buildings or on Duke University Hospital grounds, sidewalks, streets, parking garages or other areas maintained by Duke Medicine.



| Level 1 | Admissions |
|------------|--|
| | Atrium Café |
| | Duke North Radiology |
| | Emergency Department Gift Shop |
| | Starbucks |
| | Concourse Access to: |
| | Duke Cancer Center |
| | Duke Clinic Duke Medicine Pavilion |
| | Seeley G. Mudd Building / Searle Center |
| | Trent Semans Center |
| Level 2 | General Surgery Patient Care Units Lecture Halls |
| Level 3 | Surgery Family Lounge |
| Level 4 | Epilepsy Center |
| | EEG Lab |
| | Neurophysiology Lab Neurology Patient Care Unit |
| Level 5 | Birthing Center Neonatal Intensive Care Unit |
| | Pediatric Bone Marrow Transplant Patient Care U |
| | Pediatric Cardiac Intensive Care Unit |
| | Transitional Care Nursery |
| | Pediatric Intensive Care Unit Pediatric Intensive Care Family Room |
| | Pediatric Patient Care Units |
| | Ronald McDonald House Family Rooms |
| Level 6 | Interfaith Chapel |
| | Ear, Nose & Throat (ENT) Patient Care Unit Orthopaedics Patient Care Unit |
| | Physical & Occupational Therapy |
| | Urology Patient Care Unit |
| Level 7 | Check-In for Adult Cardiac Cath / EP Lab |
| | Cardiology Patient Care Units |
| | Cardiology Intensive Care Unit Dialysis |
| | Gyn / Gynecologic Oncology |
| | Pediatric Cardiac Cath Lab |
| | Pediatric Echo Lab Pulmonary-Renal Surgery |
| Level 8 | General Medicine Patient Care Units |
| Level 9 | Adult Bone Marrow Transplant Patient Care Ur |
| | Hematology / Oncology Patient Care Units Short-Stay Patient Care Unit |
| Sublevel T | Automatic Teller Machine (ATM) |
| | Newspapers |
| | ParkingTunnel to Duke University Hospital |
| | Parking Garage |
| Exchange 0 | Decedent Care |



Duke Hospital (Duke North)





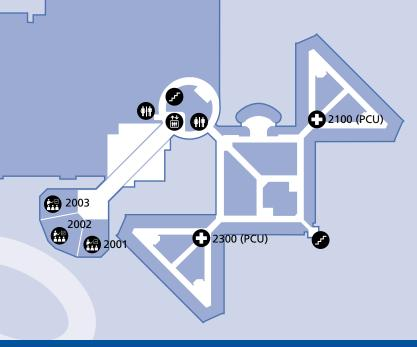
| Level | 2 |
|-------|---|
|-------|---|

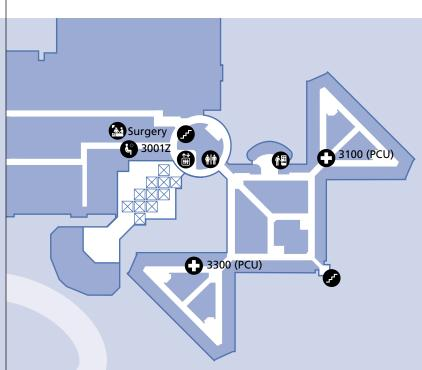
| 2001 | Lecture Hall |
|------|-----------------------------------|
| 2002 | Lecture Hall |
| 2003 | Lecture Hall |
| 2100 | General Surgery Patient Care Unit |
| 2200 | Conoral Surgery Datient Care Unit |

2300 General Surgery Patient Care Unit

Level 3

| 3000 | Surgery |
|-------|-------------------|
| 3100 | Patient Care Unit |
| 3300 | Patient Care Unit |
| 3001Z | Family Lounge |
| | Vending Machines |





Elevators
 Family Lounge
 Health Services
 Office
 Restrooms
 Stairs
 Vending Machines

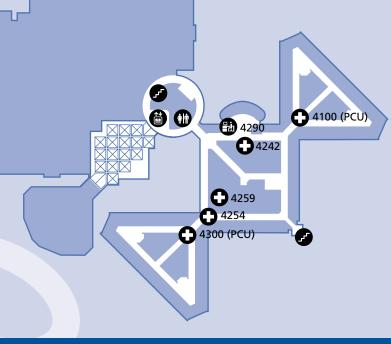
Level 4

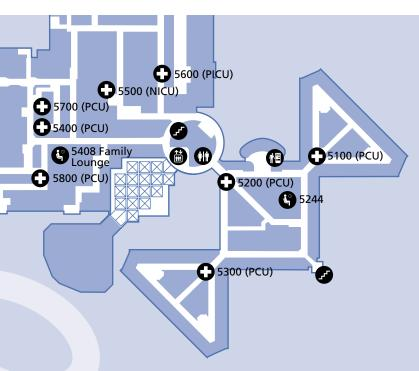
- 4100 Patient Care Unit
- 4242 Epilepsy Center
- 4254 EEG Lab
- 4259 Neurophysiology Lab
- 4290 Patient & Visitor Relations
- 4300 Neurology Patient Care Unit

Level 5

- 5100 **Pediatric Patient Care Unit** 5200 Pediatric Bone Marrow Transplant Patient Care Unit 5244 Ronald McDonald House Family Room 5300 **Pediatric Patient Care Unit** 5400 Pediatric Cardiac Intensive Care Unit (PCU) 5408 Pediatric Intensive Care Unit Family Room 5500 Neonatal Intensive Care Unit (NICU) 5600 Pediatric Intensive Care Unit (PICU) &
 - Transitional Care Nursery (TCU)
 - 5700-5800 Birthing Center

Vending Machines





| 6 | Elevators |
|-------------|-------------------|
| 0 | Health Services |
| | Interfaith Chapel |
| 8 | Office |
| 6 | Registration |
| • | Restrooms |
| F | Stairs |
| (#) | Vending Machines |
| | |

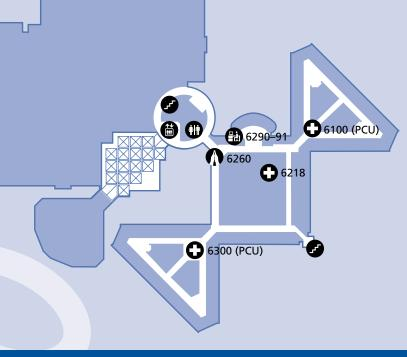
Level 6

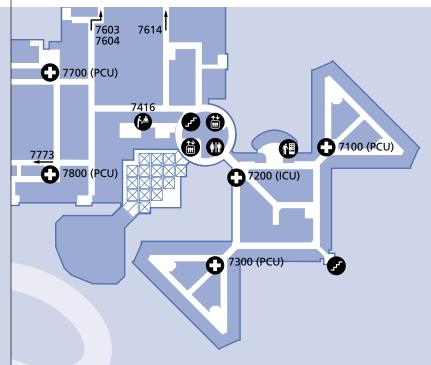
| 6100 | Orthopaedics Patient Care Unit |
|-----------|--|
| 6260 | Interfaith Chapel (Chaplain 919-684-3586) |
| 6218 | Physical & Occupational Therapy |
| 6290-6291 | Patient & Visitor Relations |
| 6300 | Urology Patient Care Unit Ear, Nose, and Throat (ENT) |

Level 7

| 7100 | Cardiology Patient Care Unit |
|-----------|--|
| 7200 | Cardiology Intensive Care Unit |
| 7300 | Cardiology Patient Care Unit |
| 7416 | Check-In for Adult Cardiac Cath Lab, Electrophysiology Lab (EP) |
| 7603-7604 | Pediatric Echo Lab |
| 7614 | Pediatric Cardiac Cath Lab |
| 7700 | Gyn / Gynecologic Oncology |
| 7773 | Dialysis |

7800 Pulmonary-Renal Surgery







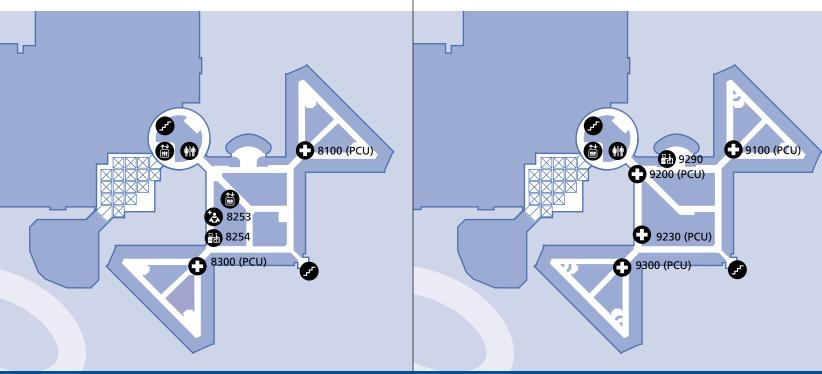


Level 8

| 8100 | General Medicine Patient Care Unit |
|------|------------------------------------|
| 8253 | Department of Medicine Library |
| 8254 | Medical Residents' Office |
| 8300 | General Medicine Patient Care Unit |

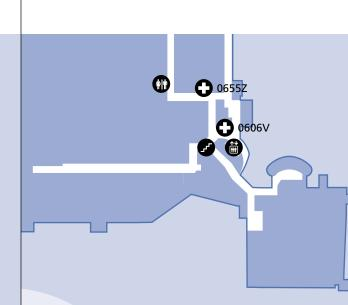
Level 9

| 9100 | Hematology / Oncology Patient Care Unit |
|------|--|
| 9200 | Adult Bone Marrow Transplant Patient Care Unit |
| 9230 | Short-Stay Patient Care Unit |
| 9290 | Patient & Visitor Relations |
| 9300 | Hematology / Oncology Patient Care Unit |



Duke Hospital (Duke North)





Sublevel T

- 0049Nurse RecruitmentATMAutomatic Teller Machine
- P Tunnel to Duke Hospital Parking Garage
- News Newspaper
 - Access to Children's Health Center vending

Sublevel 0

- 0606V Decedent Care
- 0655Z Endoscopy / Bronchoscopy Unit

Duke Medicine Pavilion



Directory

| Level 1 | Lobby Café Gift Shop Information Desk Interfaith Chapel Patient Advocate Offices Radiology — CT, MRI, Nuclear Medicine Ultrasound, X-ray Resource Center Concourse Access to: • Duke Hospital (Duke North) • Seeley G. Mudd Building / Searle Center • Trent Semans Center Parking • Duke Hospital (Duke North) Parking • Duke Medicine Circle Parking |
|---------|---|
| Level 2 | Conference Center Conference Rooms Concourse Access to: • Duke Cancer Center • Duke Clinic Parking • Duke Medicine Circle Parking |
| Level 3 | Surgery Pre-Op / PACU Surgery Reception |
| Level 6 | Medical & Surgical Intensive Care |
| Level 7 | Heart Center |
| Level 8 | Neurosciences |
| | |

Level 1: Lobby

Café

- Gift Shop
- Information Desk
- Resource Center
- Interfaith Chapel
- Radiology CT, MRI, Nuclear Medicine Ultrasound, X-ray
- Patient Advocate Offices

Concourse Access to:

- Duke Hospital (Duke North)
- Seeley G. Mudd Building / Searle Center
- Trent Semans Center

Parking

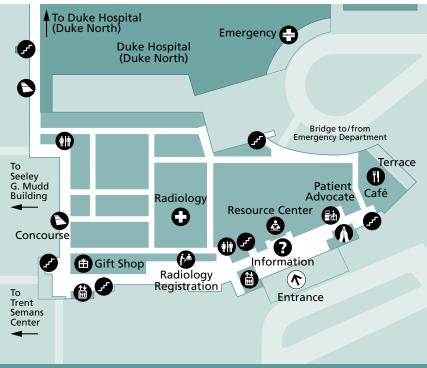
- Duke Hospital Parking
- Duke Medicine Circle Parking

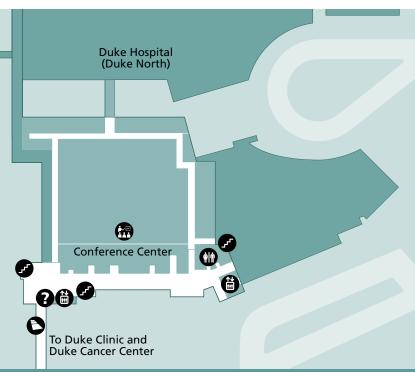
Level 2: Conference Center

Conference Rooms

Concourse Access to:

- Duke Cancer Center
- Duke Clinic





0

0

6

ᠿ

0

0

0

8

6

8

0

G

Café

Concourse

Elevators

Entrance

Gift Shop

Health Services

Interfaith Chapel

Resource Center

Information

Registration

Restrooms

Stairs

Office

Conference Room

| H | Elevators |
|----------|------------------|
| G | Family Lounge |
| Đ | Reception |
| • | Restrooms |
| F | Stairs |
| | Surgery |
| 69 | Vending Machines |
| | - |

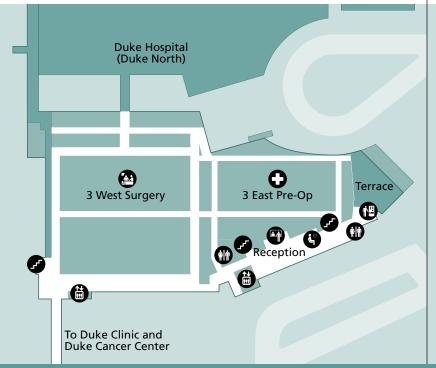
Level 3: Surgery

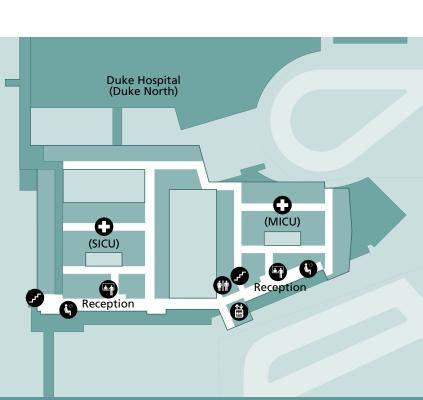
3 East Surgery Pre-Op & Reception

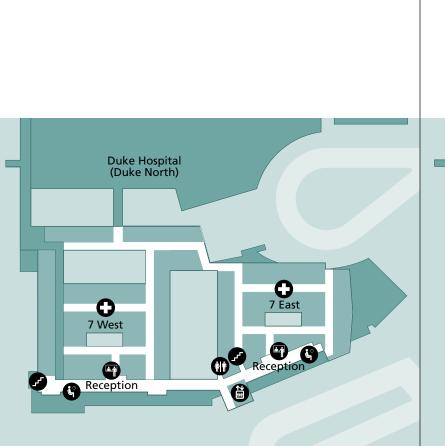
3 West Surgery

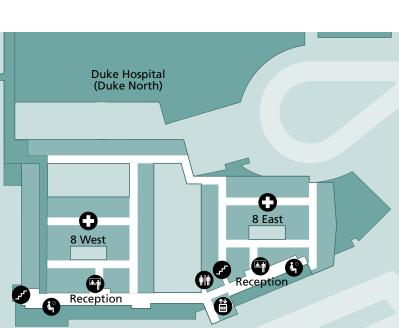
Level 6: Medical & Surgery Intensive Care

6 East Medical Intensive Care6 West Surgical Intensive Care









Level 7: Heart Center

7 East

7 West


Level 8: Neurosciences

8 East

8 West

Elevators
 Escalators
 Family Lounge
 Reception
 Restrooms
 Stairs

Duke Children's Hospital & Health Center



Directory

Sublevel T

Children's Health Center Administrative Suite Einstein Bros. Bagels Level 1 Gift Shop

Children's Pharmacy Pediatric Echo Lab Pediatric Radiology Access to:

• Duke Hospital (Duke North) Parking

- Duke Hospital (Duke North) Parking
- Level 2 Audiology and Speech Cardiology Cardiothoracic Cleft & Cranofacial Ear, Nose and Throat (ENT) Endocrinology Family Resource Library Genetics & Metabolism **General Surgery** Infectious Diseases Plastic Surgery Pulmonology **Pulmonary Function Testing** Rheumatology Sleep Lab
- Level 3 Gastroenterology Neonatology Nephrology Neurology Neurosurgery Pediatric Recovery Family Lounge Perioperative Services Endoscopy / Bronchoscopy Solid Organ Transplant Clinic Urology
- Level 4 Allergy / Immunology Bone Marrow Transplant Conference Room Hematology-Oncology Neuro-Oncology Solid Organ Transplant Clinic Valvano Day Hospital

2

6 **Elevators** ᠿ Entrance 6 **Health Education** 0 **Health Services** Ø Information 8 Medical Library 8 Office 9 Reception 6 **Resource Center** 0 Restrooms G G Telephone

Level 1

1900 Radiology 1903 Children's Health Center (CHC) Administration / Patient & Visitor Relations

- 1928 Pediatric Echo Lab
- 1931 Gift Shop
- 1937 Children's Pharmacy

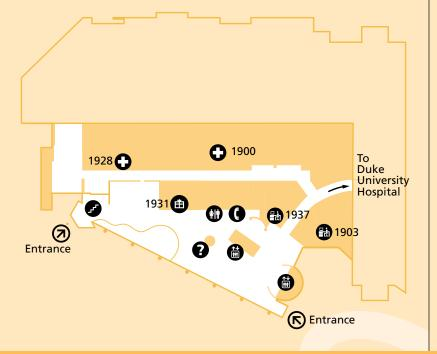
Sublevel T

Children's Health Center Administrative Suite

T902 Einstein Bros. Bagels

Level 2

- 2900 Reception
- 2901 Family Resource Library
- 2902Classroom2912ACardiology
- 2920C Pulmonary Function Testing
- 2936D Audiology & Speech
- 2912E Sleep Lab
- 2912F Sleep Lab







Classroom **@ Conference Room** 6 Elevators 0 Health Services 6 Reception 0 Restrooms F Stairs Ø Telephone

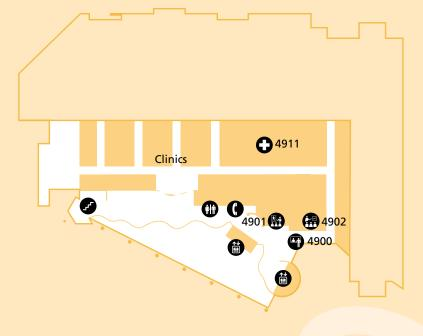
Level 3

- **3900** Surgery Clinic Reception Area
- **3900** Perioperative Endoscopy / Bronchoscopy
- 3904 Perioperative Suite

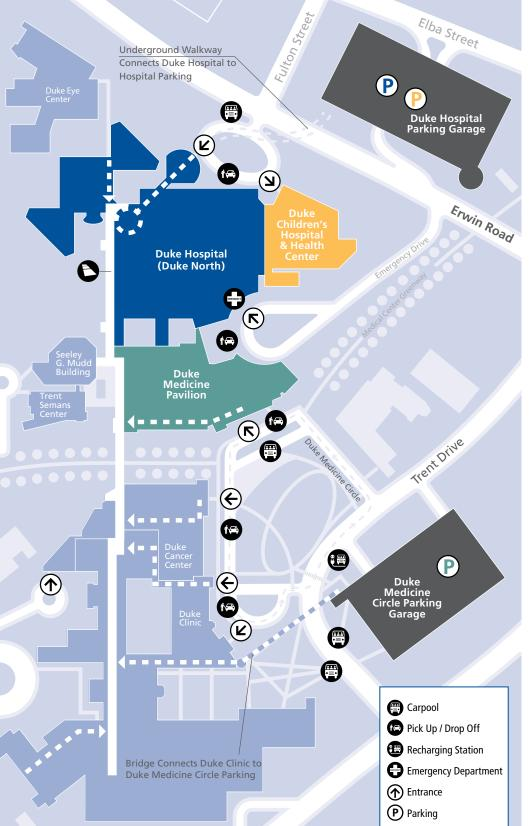
Level 4

- 4900 Reception
- 4901 Conference Room
- 4902 Classroom
- 4911 Valvano Day Hospital





Duke Children's Hospital & Health Center



Parking Information

All Duke hospital garages charge \$1 per hour or a maximum of \$6 per day for parking. Discount parking coupons are available at the gift shops. For a fee, valet parking is available at the entrances to Duke Hospital (Duke North) and Duke Medicine Pavilion.

Duke Hospital (Duke North) and Duke Children's Hospital & Health Center

If you are visiting these two areas of Duke University Hospital, parking is available in the Duke Hospital Parking Garage at 2223 Elba Street. The garage is a 5-minute walk from the hospital. To walk from the garage, take the visitor elevator down to Level T (for "tunnel") and follow the signs to "Duke University Hospital (Duke North)."

Duke Medicine Pavilion

If you are visiting the Duke Medicine Pavilion, parking is available in the Duke Medicine Circle Parking Garage at 302 Trent Drive. A free shuttle is located just outside the garage to escort you to the main entrance.